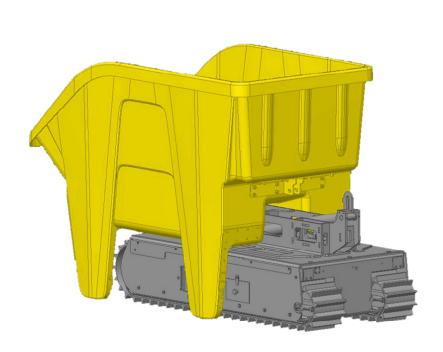
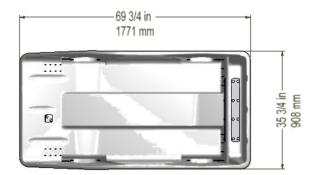
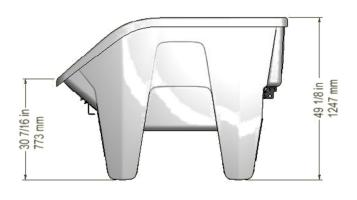
WASTE CONTAINER TECHNICAL SPECIFICATIONS







PHYSICAL CHARACTERISTICS		
Frame	Polyethylene	
Length	69 ^{3/4} in	1771 mm
Width	35 ^{3/4} in	908 mm
Height	49 ^{1/8} in	1247 mm
Weight	11 9 lb	54 kg
Volume	45 pi ³	1.27 m ³
Load bearing capacity* (inclined surface)	600 lb at 40°	272 kg at 40°
Load bearing capacity* (on stairs)	600 lb at 40°	272 kg at 40°
Load bearing capacity* (flat surface)	1 500 lb	680 kg



COMPATIBLE WITH:	
Lifting device	

^{*} These load bearing capacities have been tested with a Twin-Track 66 model. Contact your dealer to know the load bearing capacities of this accessory when it is used with other Track-O models.

The information contained in this document is subject to change without notice.

